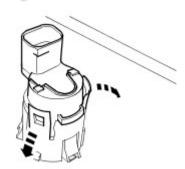
Published: Apr 5, 2004

Front Inner Parking Aid Sensor (86.54.21)

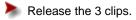
Removal

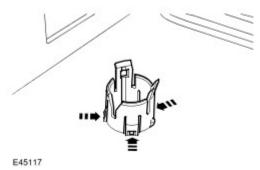
- 1. Remove the front bumper cover. For additional information, refer to Front Bumper (76.22.49) (Section 501-19)
- 2. Remove the parking aid sensor.
 - Release from the 2 clips.



E45116

3. Remove the parking aid sensor trim panel.





Installation

- 1. Install the parking aid sensor trim panel.
- 2. Install the parking aid sensor.
- 3. Install the front bumper cover. For additional information, refer to Front Bumper (76.22.49) (Section 501-19)